Seminar Computational Sociolinguistics (CSL) — Orga 1

# **Organizational Seminar Information**

Henning Wachsmuth

henningw@upb.de






## Seminar: Meta

#### Seminar L.079.08008

- Instructor. Henning Wachsmuth
- Other advisors. Milad Alshomary,
   Mei-Hua Chen, Wei-Fan Chen,
   Maximilian Spliethöver









#### Information

- https://cs.upb.de/css/teaching/courses/computational-sociolinguistics-s21
- <a href="https://paul.upb.de">https://paul.upb.de</a> and <a href="https://paul.upb.de">https://paul.upb.de</a>
  - → L.079.08008 Seminar: Computational Sociolinguistics

#### Dates

- Every Wednesday 16–18 c.t., tentatively entirely on BBB (all live)

  Notice: PAUL specifies a room as May 26. However, we will only move to in-person meetings if/when safe enough.
- Last session on July 21, no sessions on May 5 and May 12

#### Consultation?

Set up appointment with me via e-mail (<u>henningw@upb.de</u>)

## Online seminar

#### Web resources of seminar

- Web page. Course information, slides of introductory talks
- PAUL. Course information, "exam" registration
- PANDA. All announcements, Q&A forum, slides and recordings, etc.
- BigBlueButton (via PANDA). All seminar sessions are taking place live

#### How does a seminar work online?

- A seminar lives through discussions
- We consider live sessions as necessary here
- Recordings will be provided for our parts

## Participation

- We require presenters to have their camera activated
- We ask all participants to have their camera activated in discussion parts
- Attendance of more than half of all student talks mandatory
- Participation will be graded to some extent (see below)

## Goals of the seminar

#### You will learn about...

- Basic ideas of computational sociolinguistics
- Selected state-of-the-art research in detail
- Our research in this area
- Basics of scientific presentation

### You will practice...

- Acquiring relevant literature and knowledge on a research topic assigned to you
- Understanding key concepts and methods related to your topic
- Presenting your topic in depth
- Writing a scientific text about your topic











## Scientific presentation

#### Basics in the seminar

- Session on literature research, oral presentation, and written presentation
   Including discussion of plagiarism.
- Expected to be known and followed in this seminar

## Deeper tutorial by Prof. Somorovsky (open, not mandatory)

- BBB (live stream). <a href="https://bbb.upb.de/b/jur-dz2-hz7">https://bbb.upb.de/b/jur-dz2-hz7</a>
- PANDA (videos/slides): L.079.08004. Password: TestOfTime21
- 20.4. 9:15 (research skills). What is research, how do I organize/search for literature, what is plagiarism
- 27.4. 9:15 (writing skills). What is the correct structure, how to improve my grammar skills, which tools can I use
- 22.6. 9:15 (review skills). How reviewing works at scientific conferences, what
  is a good review
- 29.6. 9:15 (presentation skills). How to organize my presentation, what is the correct structure, best practices

## Tentative schedule

## Introduction (live, with recording)

Apr 14 (today)
 Organizational information + Introductory talk on seminar

Apr 21 Overview of possible seminar topics

until Apr 25 Choose topic

Apr 28 Talk on scientific presentation + Topic assignment

#### Long talks (live, no recording)

Apr 29 – May 18 Study literature, meet with us, prepare long talk

You should meet at least once with your advisor.

May 19 – Jul 14 Long talks (nine sessions with 1-2 talks each)

Jul 21 Concluding talk

#### Articles

Jul 21 – Aug 31 Meet with us, write article about your topic

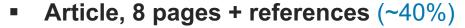
You should meet at least once with your advisor.

until Aug 31 Submission of articles

until late Sep Grading

# Tasks and grading

- Long talk, 30–35 minutes + discussion (~50% of the grade)
  - Understand details of the papers of your topic
  - Find further relevant literature (at least one important paper)
  - Plan a talk with a coherent story, from motivation to conclusion
  - Presentation: Detailed summary and discussion of the topic
     More details later.




- Create a written, possibly extended form of the long talk
- Article: Detailed summary and discussion of the topic More details later.
- Participation (~10%)
  - Questions and discussions within the meetings
  - Attendance in at least 5 out of 9 live sessions mandatory

#### Notice

See next slide for specific information on team participation








# Team participation

### Background

- Two students could apply jointly as a "team" for a seminar this semester
- Only if you have done so, the following information is relevant to you



## Specific requirements for teams

- Literature. More coverage expected ( additional papers)
- Talk. Same length, each student sets to talk ~50% of the time, with clearly separated parts
- Article. Same length, with clear, separated parts
- Participation. Judged in the ally for both students

## Grading

- The two students may receive different grades at the end
- But team work is expected and to some extent taken into account

# Information from the student advisory service

### "Exam" registration needed

- Registration. April 26 May 26 (please do early)
- Deregistration. Until May 26

### Important

As of May 27, neither registration nor deregistration is possible!

## How to register

- All registrations done in PAUL, requiring two clicks ("Register", "Submit")

  General rule: If you see anything in PAUL that you can register for within this course or module, you should do so.
- All information necessary is available in PAUL somewhere

#### Notice

- Regularly check emails to your PAUL email address
- If anything looks suspicious in PAUL, contact the examination office
- If you need advice, contact <a href="mailto:study-cs@mail.upb.de">study-cs@mail.upb.de</a> or see office hours: <a href="https://cs.upb.de/studium/beratung-und-unterstuetzung/fachberatung/">https://cs.upb.de/studium/beratung-und-unterstuetzung/fachberatung/</a>